as of October 1, 2004

| DISTRICT 001 | |
|--------------|--|
| | |

| County and City | Number of Precincts | Number of Voters |
|--------------------------|---------------------|------------------|
| LEE COUNTY | 19 | 15,716 |
| SCOTT COUNTY | 17 | 16,140 |
| WASHINGTON COUNTY | 5 | 5,107 |
| WISE COUNTY | 4 | 7,887 |
| Totals for District: 001 | 45 | 44,850 |

DISTRICT 002

| County and City | Number of Precincts | Number of Voters |
|--------------------------|---------------------|------------------|
| DICKENSON COUNTY | 13 | 11,878 |
| RUSSELL COUNTY | 12 | 14,235 |
| WISE COUNTY | 9 | 15,941 |
| NORTON CITY | 2 | 2,506 |
| Totals for District: 002 | 36 | 44,560 |

DISTRICT 003

| County and City | Number of Precincts | Number of Voters |
|--------------------------|---------------------|------------------|
| BUCHANAN COUNTY | 18 | 16,992 |
| RUSSELL COUNTY | 3 | 4,546 |
| TAZEWELL COUNTY | 22 | 21,842 |
| Totals for District: 003 | 43 | 43,380 |

DISTRICT 004

| County and City | Number of Precincts | Number of Voters |
|--------------------------|---------------------|------------------|
| SMYTH COUNTY | 4 | 5,374 |
| WASHINGTON COUNTY | 15 | 27,421 |
| BRISTOL CITY | 4 | 11,120 |
| Totals for District: 004 | 23 | 43,915 |

| County and City | Number of Precincts | Number of Voters |
|-----------------|---------------------|------------------|
| CARROLL COUNTY | 5 | 4,946 |
| GRAYSON COUNTY | 15 | 10,538 |
| SMYTH COUNTY | 10 | 13,245 |

| County and City WYTHE COUNTY GALAX CITY Totals for District: 005 | Number of Precincts 7 3 40 | Number of Voters 8,890 3,781 41,400 |
|--|--|---|
| DISTRICT 006 County and City BLAND COUNTY GILES COUNTY PULASKI COUNTY TAZEWELL COUNTY WYTHE COUNTY Totals for District: 006 | Number of Precincts 7 8 9 2 4 30 | Number of Voters 4,337 9,651 16,293 6,089 8,321 44,691 |
| DISTRICT 007 County and City MONTGOMERY COUNTY PULASKI COUNTY RADFORD CITY Totals for District: 007 | Number of Precincts 13 3 3 19 | Number of Voters 26,382 4,222 7,172 37,776 |
| DISTRICT 008 County and City ROANOKE COUNTY SALEM CITY Totals for District: 008 | Number of Precincts 19 10 29 | Number of Voters 34,180 15,491 49,671 |
| DISTRICT 009 County and City FLOYD COUNTY FRANKLIN COUNTY PITTSYLVANIA COUNTY Totals for District: 009 | Number of Precincts 5 23 9 | Number of Voters 9,337 29,399 5,866 |

44,602

State Board of Elections Number of Precincts and Registered Voters by Counties and Cities within House Districts as of October 1, 2004

DISTRICT 010

| County and City CARROLL COUNTY HENRY COUNTY PATRICK COUNTY MARTINSVILLE CITY Totals for District: 010 | Number of Precincts 13 12 13 2 40 | Number of Voters 12,228 16,798 11,093 1,446 41,565 |
|--|--|--|
| DISTRICT 011 County and City ROANOKE COUNTY ROANOKE CITY Totals for District: 011 | Number of Precincts 2 21 23 | Number of Voters 4,725 33,979 38,704 |
| DISTRICT 012 | | |

| Number of Precincts | Number of Voters |
|---------------------|------------------|
| 12 | 10,546 |
| 7 | 3,334 |
| 11 | 3,599 |
| 1 | 1,074 |
| 8 | 18,243 |
| 5 | 3,730 |
| 44 | 40,526 |

| Number of Precincts | Number of Voters |
|---------------------|------------------|
| 6 | 14,739 |
| 15 | 52,799 |
| 21 | 67,538 |

DISTRICT 013

County and City ALLEGHANY COUNTY

MONTGOMERY COUNTY COVINGTON CITY

Totals for District: 012

BATH COUNTY CRAIG COUNTY GILES COUNTY

County and City LOUDOUN COUNTY PRINCE WILLIAM COUNTY

Totals for District: 013

37

| County and City | Number of Precincts | Number of Voters |
|---------------------|---------------------|------------------|
| HENRY COUNTY | 6 | 8,920 |
| PITTSYLVANIA COUNTY | 5 | 5,234 |
| DANVILLE CITY | 17 | 28,363 |

| State Board of Elections | | |
|--|---|------------------|
| Number of Precincts | and Registered Voters by Counti within House Districts | es and Cities |
| as of October 1, 2004 | | |
| | | |
| Totals for District: 014 | 28 | 42,517 |
| | | |
| DISTRICT 015 | | |
| County and City | Number of Precincts | Number of Voters |
| PAGE COUNTY RAPPAHANNOCK COUNTY | 5 6 | 14,067 5,226 |
| ROCKINGHAM COUNTY | 2 | 2,312 |
| SHENANDOAH COUNTY | | 22,882 |
| Totals for District: 015 | 28 | 44,487 |
| | | |
| DISTRICT 016 | | |
| County and City | Number of Precincts | Number of Voters |
| HENRY COUNTY | 7 | 8,668 |
| PITTSYLVANIA COUNTY MARTINSVILLE CITY | 24 4 | 27,269 7,074 |
| Totals for District: 016 | 35 | 43,011 |
| | | |
| | | |
| DISTRICT 017 | | |
| County and City | Number of Precincts | Number of Voters |
| BOTETOURT COUNTY ROANOKE COUNTY | 4 11 | 4,353 22,653 |
| ROANOKE COUNTY ROANOKE CITY | 14 | 22,653 22,176 |
| Totals for District: 017 | 29 | 49,182 |
| | | |
| DISTRICT 018 | | |
| | | |
| County and City | Number of Precincts | Number of Voters |

County and City FAUQUIER COUNTY FREDERICK COUNTY

Number of Precincts 8 5

Number of Voters 19,024 8,286

| WARREN COUNTY Totals for District: 018 | 25 | 47,373 |
|---|--|--|
| DISTRICT 019 County and City BEDFORD COUNTY BOTETOURT COUNTY | Number of Precincts 18 15 | Number of Voters 27,561 16,663 |
| Number of Precinct | State Board of Elections s and Registered Voters by Countie | es and Cities |
| | within House Districts as of October 1, 2004 | |
| DISTRICT 019 County and City BEDFORD CITY Totals for District: 019 DISTRICT 020 County and City AUGUSTA COUNTY HIGHLAND COUNTY ROCKINGHAM COUNTY STAUNTON CITY Totals for District: 020 | Number of Precincts 2 35 Number of Precincts 12 9 6 5 32 | Number of Voters 3,634 47,858 Number of Voters 14,879 1,989 10,614 13,242 40,724 |
| DISTRICT 021 County and City VIRGINIA BEACH CITY Totals for District: 021 | Number of Precincts 14 14 | Number of Voters 42,122 42,122 |
| DISTRICT 022 County and City BEDFORD COUNTY CAMPBELL COUNTY Totals for District: 022 | Number of Precincts 11 17 28 | Number of Voters 13,512 30,274 43,786 |



County and City AMHERST COUNTY LYNCHBURG CITY Totals for District: 023

DISTRICT 024

County and City AMHERST COUNTY AUGUSTA COUNTY

| Num | ber of Precincts | } |
|-----|------------------|---|
| | 17 20 | |

| Num | ber of | Voters |
|-----|--------|--------|
| | | 2,647 |
| | | 38,407 |
| | | 41,054 |

| Number of Precincts | Number of Voters |
|---------------------|------------------|
| 8 | 14,966 |
| 4 | 4,814 |
| | |

| State Board of Elections |
|--|
| Number of Precincts and Registered Voters by Counties and Cities |
| within House Districts |
| as of October 1, 2004 |

DISTRICT 024

County and City ROCKBRIDGE COUNTY BUENA VISTA CITY LEXINGTON CITY

Totals for District: 024

DISTRICT 025

County and City ALBEMARLE COUNTY AUGUSTA COUNTY ROCKINGHAM COUNTY WAYNESBORO CITY

Totals for District: 025

DISTRICT 026

County and City ROCKINGHAM COUNTY HARRISONBURG CITY

Totals for District: 026

| Num | ber of Pi | recincts |
|-----|-----------|----------|
| | 17 | |
| | 2 | |
| _ | 1 | _ |
| | 32 |] |

| Number of | Voters |
|-----------|--------|
| | 12,504 |
| | 3,525 |
| | 3,411 |
| | 39,220 |

| Number of Precincts | Number of Voters |
|---------------------|------------------|
| 2 | 5,389 |
| 9 | 18,286 |
| 7 | 9,088 |
| 4 | 11,196 |
| 22 | 43,959 |

| | Number of Precincts | Number of Voters |
|---|---------------------|------------------|
| | 13 | 16,219 |
| | 5 | 16,558 |
|] | 18 | 32,777 |


| DISTRICT 027 County and City CHESTERFIELD COUNTY Totals for District: 027 | Number of Precincts 16 16 | Number of Voters 46,825 46,825 |
|---|---|--|
| DISTRICT 028 County and City STAFFORD COUNTY FREDERICKSBURG CITY Totals for District: 028 | Number of Precincts 14 5 19 | Number of Voters 36,482 11,479 47,961 |
| DISTRICT 029 County and City | Number of Precincts | Number of Voters |
| Number of Precincts | State Board of Elections s and Registered Voters by Countie within House Districts as of October 1, 2004 | es and Cities |
| DISTRICT 029 County and City FREDERICK COUNTY WINCHESTER CITY Totals for District: 029 | Number of Precincts 15 5 20 | Number of Voters 31,091 13,982 45,073 |
| DISTRICT 030 County and City CULPEPER COUNTY MADISON COUNTY ORANGE COUNTY Totals for District: 030 | Number of Precincts 13 9 8 30 | Number of Voters 22,595 7,722 15,921 46,238 |
| DISTRICT 031 County and City FAUQUIER COUNTY PRINCE WILLIAM COUNTY Totals for District: 031 | Number of Precincts 5 13 | Number of Voters 10,707 34,939 |

| | 18 | 45,646 |
|--|---|---|
| DISTRICT 032 County and City LOUDOUN COUNTY Totals for District: 032 | Number of Precincts 18 18 | Number of Voters 55,774 55,774 |
| DISTRICT 033 County and City CLARKE COUNTY LOUDOUN COUNTY Totals for District: 033 | Number of Precincts 7 20 27 | Number of Voters 8,274 49,834 58,108 |
| DISTRICT 034 County and City FAIRFAX COUNTY | Number of Precincts 18 | Number of Voters 51,787 |
| | State Board of Elections and Registered Voters by Countie within House Districts as of October 1, 2004 | es and Cities |
| Totals for District: 034 | 18 | 51,787 |
| DISTRICT 035 County and City | Number of Precincts | Number of Voters |
| FAIRFAX COUNTY Totals for District: 035 | 17 17 | 53,369 53,369 |


| County and City FAIRFAX COUNTY FAIRFAX CITY Totals for District: 037 | Number of Precincts 12 6 18 | Number of Voters 29,449 14,405 43,854 |
|---|---------------------------------|---|
| DISTRICT 038 County and City FAIRFAX COUNTY Totals for District: 038 | Number of Precincts 20 20 | Number of Voters 38,305 38,305 |
| DISTRICT 039 County and City FAIRFAX COUNTY Totals for District: 039 | Number of Precincts 20 20 | Number of Voters 42,182 42,182 |
| DISTRICT 040 County and City FAIRFAX COUNTY Totals for District: 040 | Number of Precincts 14 14 | Number of Voters 46,862 46,862 |
| | State Board of Elections | |

Number of Precincts and Registered Voters by Counties and Cities within House Districts

as of October 1, 2004



| | 14 | 43,396 |
|--|---|---|
| DISTRICT 043 County and City FAIRFAX COUNTY Totals for District: 043 | Number of Precincts 16 16 | Number of Voters 46,578 46,578 |
| DISTRICT 044 County and City FAIRFAX COUNTY Totals for District: 044 | Number of Precincts 14 14 | Number of Voters 43,243 43,243 |
| DISTRICT 045 County and City ARLINGTON COUNTY FAIRFAX COUNTY ALEXANDRIA CITY Totals for District: 045 | Number of Precincts 3 6 13 22 | Number of Voters 7,807 10,831 40,336 58,974 |
| DISTRICT 046 County and City FAIRFAX COUNTY ALEXANDRIA CITY Totals for District: 046 | Number of Precincts 1 9 10 | Number of Voters 3,649 40,537 44,186 |



Number of Voters 49,836 49,836

| County and City ARLINGTON COUNTY Totals for District: 048 | Number of Precincts 18 18 18 | Number of Voters 53,662 53,662 |
|---|--|--|
| DISTRICT 049 County and City ARLINGTON COUNTY FAIRFAX COUNTY ALEXANDRIA CITY Totals for District: 049 | Number of Precincts 6 3 2 11 | Number of Voters 17,074 4,881 9,122 31,077 |
| DISTRICT 050 County and City PRINCE WILLIAM COUNTY MANASSAS PARK CITY MANASSAS CITY Totals for District: 050 | Number of Precincts 5 1 5 11 | Number of Voters 12,660 5,327 18,821 36,808 |
| DISTRICT 051 County and City PRINCE WILLIAM COUNTY Totals for District: 051 | Number of Precincts 15 15 | Number of Voters 44,174 44,174 |
| DISTRICT 052 County and City PRINCE WILLIAM COUNTY | Number of Precincts 15 | Number of Voters 43,044 |
| | | |

State Board of Elections Number of Precincts and Registered Voters by Counties and Cities within House Districts as of October 1, 2004

Totals for District: 0521543,044

| County and City FAIRFAX COUNTY FALLS CHURCH CITY Totals for District: 053 | Number of Precincts 18 5 23 | Number of Voters 39,044 7,443 46,487 |
|--|---|---|
| DISTRICT 054 County and City CAROLINE COUNTY SPOTSYLVANIA COUNTY Totals for District: 054 | Number of Precincts 1 19 20 | Number of Voters 1,369 49,195 50,564 |
| DISTRICT 055 County and City HANOVER COUNTY Totals for District: 055 | Number of Precincts 26 26 | Number of Voters 49,343 49,343 |
| DISTRICT 056 County and City GOOCHLAND COUNTY HENRICO COUNTY LOUISA COUNTY Totals for District: 056 | Number of Precincts 8 8 14 30 | Number of Voters 12,818 21,415 16,840 51,073 |
| DISTRICT 057 County and City ALBEMARLE COUNTY CHARLOTTESVILLE CITY Totals for District: 057 | Number of Precincts 8 8 16 | Number of Voters 18,686 23,037 41,723 |

State Board of Elections Number of Precincts and Registered Voters by Counties and Cities within House Districts

as of October 1, 2004

DISTRICT 058

| County and City | Number of Precincts | Number of Voters |
|--------------------------|---------------------|------------------|
| ALBEMARLE COUNTY | 15 | 27,745 |
| FLUVANNA COUNTY | 4 | 10,528 |
| GREENE COUNTY | 4 | 9,613 |
| ORANGE COUNTY | 2 | 2,088 |
| Totals for District: 058 | 25 | 49,974 |

DISTRICT 059

| County and City | Number of Precincts | Number of Voters |
|--------------------------|----------------------------|-------------------------|
| ALBEMARLE COUNTY | 4 | 5,866 |
| APPOMATTOX COUNTY | 9 | 9,178 |
| BUCKINGHAM COUNTY | 9 | 8,669 |
| CUMBERLAND COUNTY | 5 | 6,089 |
| FLUVANNA COUNTY | 2 | 4,100 |
| NELSON COUNTY | 9 | 9,678 |
| PRINCE EDWARD COUNTY | 1 | 1,719 |
| Totals for District: 059 | 39 | 45,299 |

DISTRICT 060

| County and City | Number of Precincts | Number of Voters |
|--------------------------|---------------------|------------------|
| CHARLOTTE COUNTY | 10 | 8,133 |
| HALIFAX COUNTY | 21 | 20,945 |
| NOTTOWAY COUNTY | 2 | 1,532 |
| PRINCE EDWARD COUNTY | 9 | 9,439 |
| Totals for District: 060 | 42 | 40,049 |

DISTRICT 061

| County and City | Number of Precincts | Number of Voters |
|--------------------------|---------------------|------------------|
| AMELIA COUNTY | 5 | 7,408 |
| BRUNSWICK COUNTY | 4 | 2,430 |
| LUNENBURG COUNTY | 11 | 5,878 |
| MECKLENBURG COUNTY | 23 | 18,956 |
| NOTTOWAY COUNTY | 8 | 7,006 |
| Totals for District: 061 | 51 | 41,678 |

County and City CHESTERFIELD COUNTY HENRICO COUNTY PRINCE GEORGE COUNTY HOPEWELL CITY

Totals for District: 062

| Number of Precincts | Number of Voters |
|---------------------|------------------|
| 3 | 8,170 |
| 4 | 5,892 |
| 10 | 18,315 |
| 5 | 9,528 |
| 22 | 41,905 |

DISTRICT 063

County and City CHESTERFIELD COUNTY DINWIDDIE COUNTY PETERSBURG CITY

Totals for District: 063

DISTRICT 064

| County and City | Number of Precincts | Number of Voters |
|--------------------------|----------------------------|------------------|
| ISLE OF WIGHT COUNTY | 11 | 20,799 |
| JAMES CITY COUNTY | 5 | 15,187 |
| SOUTHAMPTON COUNTY | 2 | 1,694 |
| SURRY COUNTY | 7 | 4,828 |
| FRANKLIN CITY | 1 | 1,016 |
| WILLIAMSBURG CITY | 2 | 6,191 |
| Totals for District: 064 | 28 | 49,715 |

Number of Precincts

22

2

13

7

DISTRICT 065

County and City CHESTERFIELD COUNTY POWHATAN COUNTY

Totals for District: 065

DISTRICT 066

County and City CHESTERFIELD COUNTY COLONIAL HEIGHTS CITY

Number of Precincts 13 10 23

| Num | ber of | Voters |
|-----|--------|--------|
| | | 38,001 |
| | | 15,140 |
| | | 53,141 |

Number of Voters

6,631

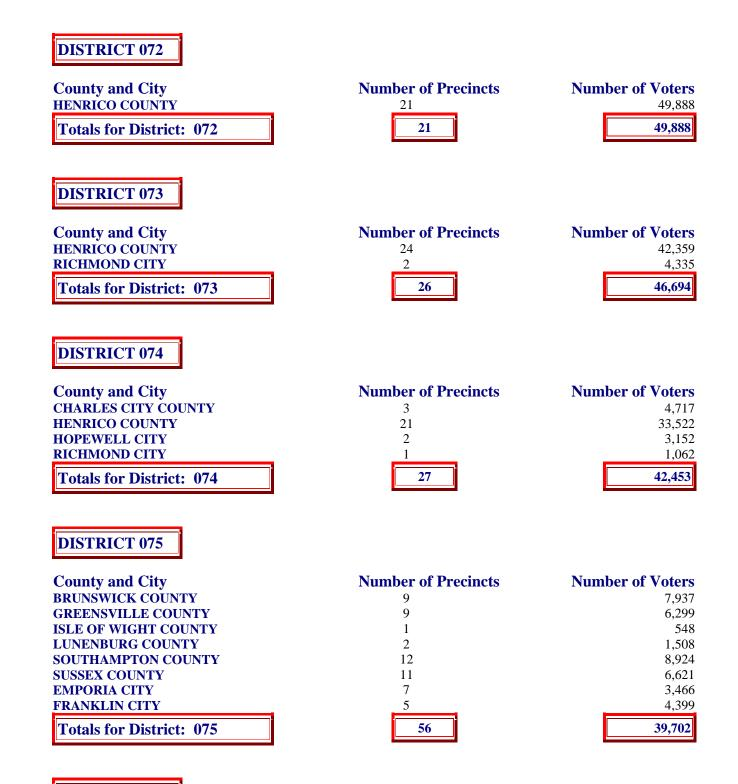
15,147

18,479

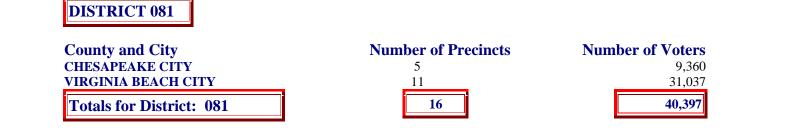
40,257

| Number of Voters |
|------------------|
| 40,285 |
| 11,511 |
| |

| State Board of Elections Number of Precincts and Registered Voters by Counties and Cities within House Districts as of October 1, 2004 | | |
|---|---|--|
| Totals for District: 066 | 17 | 51,796 |
| DISTRICT 067 County and City FAIRFAX COUNTY LOUDOUN COUNTY Totals for District: 067 | Number of Precincts 15 1 16 | Number of Voters 45,482 3,659 49,141 |
| DISTRICT 068 County and City CHESTERFIELD COUNTY RICHMOND CITY Totals for District: 068 | Number of Precincts 11 11 22 | Number of Voters 26,868 21,129 47,997 |
| DISTRICT 069 County and City CHESTERFIELD COUNTY RICHMOND CITY Totals for District: 069 | Number of Precincts 4 17 21 | Number of Voters 8,695 25,421 34,116 |
| DISTRICT 070 County and City CHESTERFIELD COUNTY HENRICO COUNTY RICHMOND CITY Totals for District: 070 | Number of Precincts 1 7 14 22 | Number of Voters 3,634 14,651 16,153 34,438 |
| DISTRICT 071 County and City HENRICO COUNTY RICHMOND CITY Totals for District: 071 | Number of Precincts 3 23 26 | Number of Voters 2,621 31,218 33,839 |



| | State Board of Elections | |
|--|-----------------------------------|----------------------------|
| Number of Precinct | s and Registered Voters by Counti | es and Cities |
| | within House Districts | |
| | as of October 1, 2004 | |
| Totals for District: 076 | 26 | 53,381 |
| DISTRICT 077 | | |
| County and City CHESAPEAKE CITY | Number of Precincts | Number of Voters 32,995 |
| SUFFOLK CITY | 5 | 9,429 |
| Totals for District: 077 | | 42,424 |
| DISTRICT 078 | | |
| County and City CHESAPEAKE CITY | Number of Precincts 13 | Number of Voters 46,957 |
| Totals for District: 078 | 13 | 46,957 |
| DISTRICT 079 | | |
| County and City CHESAPEAKE CITY | Number of Precincts | Number of Voters 3,798 |
| NORFOLK CITY PORTSMOUTH CITY | 1 4 13 | 3,975 28,936 |
| SUFFOLK CITY | 2 | 5,790 |
| Totals for District: 079 | 20 | 42,499 |
| DISTRICT 080 | | |
| County and City | Number of Precincts | Number of Voters |
| CHESAPEAKE CITY NORFOLK CITY | 1 5 | 1,212 8,515 |
| PORTSMOUTH CITY Totals for District: 080 | 17 | 29,736 39,463 |
| | | |

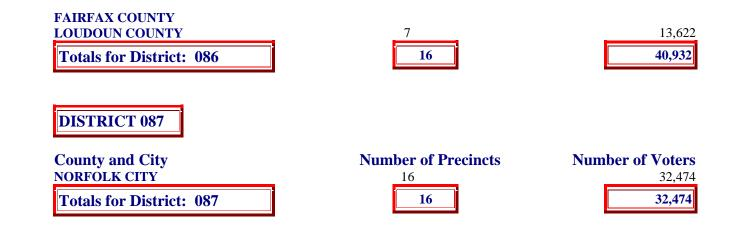


| State Board of Elections Number of Precincts and Registered Voters by Counties and Cities within House Districts as of October 1, 2004 | | | |
|---|---------------------------------|---|--|
| DISTRICT 082 County and City VIRGINIA BEACH CITY Totals for District: 082 | Number of Precincts 15 15 | Number of Voters 50,713 50,713 | |
| DISTRICT 083 County and City VIRGINIA BEACH CITY Totals for District: 083 | Number of Precincts 14 14 | Number of Voters 42,227 42,227 | |
| DISTRICT 084 County and City VIRGINIA BEACH CITY Totals for District: 084 | Number of Precincts 14 14 | Number of Voters 43,133 43,133 | |
| DISTRICT 085 County and City VIRGINIA BEACH CITY Totals for District: 085 | Number of Precincts 16 16 | Number of Voters 46,694 46,694 | |
| DISTRICT 086 | | | |

Number of Precincts

County and City

Number of Voters



| State Board of Elections | |
|--|--|
| Number of Precincts and Registered Voters by Counties and Cities | |
| within House Districts | |
| as of October 1, 2004 | |

| County and City FAUQUIER COUNTY SPOTSYLVANIA COUNTY STAFFORD COUNTY Totals for District: 088 | Number of Precincts 5 4 11 20 | Number of Voter 8,62 10,11 27,94 46,687 10 |
|---|---|--|
| DISTRICT 089 County and City NORFOLK CITY Totals for District: 089 | Number of Precincts 23 23 | Number of Voter 37,61 37,619 |
| DISTRICT 090 County and City CHESAPEAKE CITY NORFOLK CITY VIRGINIA BEACH CITY Totals for District: 090 | Number of Precincts 4 13 1 18 | Number of Voter 7,69 21,92 4,89 34,51 7 |

| County and City YORK COUNTY HAMPTON CITY POQUOSON CITY Totals for District: 091 | Number of Precincts 3 8 3 14 | Number of Voters 10,267 22,737 8,337 41,341 | |
|---|---|---|--|
| DISTRICT 092 County and City HAMPTON CITY Totals for District: 092 | Number of Precincts 18 18 18 | Number of Voters 38,143 38,143 | |
| DISTRICT 093 County and City JAMES CITY COUNTY | Number of Precincts 2 | Number of Voters 5,552 | |
| State Board of Elections Number of Precincts and Registered Voters by Counties and Cities within House Districts as of October 1, 2004 | | | |
| DISTRICT 093 County and City NEWPORT NEWS CITY Totals for District: 093 | Number of Precincts | Number of Voters 33,902 39,454 | |
| DISTRICT 094 County and City NEWPORT NEWS CITY Totals for District: 094 | Number of Precincts 19 19 | Number of Voters 42,720 42,720 | |
| DISTRICT 095 County and City HAMPTON CITY NEWPORT NEWS CITY Totals for District: 095 | Number of Precincts 6 15 21 | Number of Voters 18,579 21,929 40,508 | |

| DISTRICT 096 | | |
|---------------------------------|---------------------|------------------|
| County and City | Number of Precincts | Number of Voters |
| JAMES CITY COUNTY | 4 | 19,021 |
| YORK COUNTY | 10 | 29,247 |
| NEWPORT NEWS CITY | 1 | 3,707 |
| Totals for District: 096 | 15 | 51,975 |
| DISTRICT 097 County and City | Number of Precincts | Number of Voters |
| CAROLINE COUNTY | 5 | 9,790 |
| HANOVER COUNTY | 7 | 11,983 |
| HENRICO COUNTY | 3 | 4,915 |
| KING & QUEEN COUNTY | 2 | 1,871 |
| KING WILLIAM COUNTY | 5 | 7,128 |
| NEW KENT COUNTY | 10 | 9,988 |
| SPOTSYLVANIA COUNTY | 2 | 3,972 |
| Totals for District: 097 | 34 | 49,647 |

DISTRICT 098

| County and City | Number of Precincts | Number of Voters |
|--------------------------|---------------------|------------------|
| ESSEX COUNTY | 4 | 6,224 |
| GLOUCESTER COUNTY | 11 | 21,569 |
| KING & QUEEN COUNTY | 3 | 2,598 |
| KING WILLIAM COUNTY | 1 | 1,787 |
| MATHEWS COUNTY | 3 | 6,709 |
| MIDDLESEX COUNTY | 7 | 6,961 |
| Totals for District: 098 | 29 | 45,848 |

| County and City | Number of Precincts | Number of Voters |
|--------------------------|---------------------|------------------|
| CAROLINE COUNTY | 2 | 3,550 |
| KING GEORGE COUNTY | 5 | 10,289 |
| LANCASTER COUNTY | 6 | 8,206 |
| NORTHUMBERLAND COUNTY | 6 | 8,510 |
| RICHMOND COUNTY | 7 | 4,663 |
| WESTMORELAND COUNTY | 6 | 10,015 |
| Totals for District: 099 | | |



|--|

| County and City | Number of Precincts | Number of Voters |
|--------------------------|---------------------|-------------------------|
| ACCOMACK COUNTY | 21 | 20,556 |
| NORTHAMPTON COUNTY | 6 | 8,551 |
| NORFOLK CITY | 1 | 2,685 |
| Totals for District: 100 | 28 | 31,792 |