as of June 1, 2004

| DISTR | CT  | 001 |
|-------|-----|-----|
| DISIK | IUI | 001 |

| County and City          | Number of Precincts | Number of Voters |
|--------------------------|---------------------|------------------|
| LEE COUNTY               | 19                  | 15,461           |
| SCOTT COUNTY             | 17                  | 15,838           |
| WASHINGTON COUNTY        | 5                   | 5,007            |
| WISE COUNTY              | 4                   | 7,791            |
| Totals for District: 001 | 45                  | 44,097           |

#### DISTRICT 002

| County and City          | Number of Precincts | <b>Number of Voters</b> |
|--------------------------|---------------------|-------------------------|
| DICKENSON COUNTY         | 13                  | 11,797                  |
| RUSSELL COUNTY           | 12                  | 14,105                  |
| WISE COUNTY              | 9                   | 15,834                  |
| NORTON CITY              | 2                   | 2,454                   |
| Totals for District: 002 | 36                  | 44,190                  |

#### **DISTRICT 003**

| County and City          | Number of Precincts | Number of Voters |
|--------------------------|---------------------|------------------|
| BUCHANAN COUNTY          | 18                  | 16,897           |
| RUSSELL COUNTY           | 3                   | 4,540            |
| TAZEWELL COUNTY          | 22                  | 21,577           |
| Totals for District: 003 | 43                  | 43,014           |

#### DISTRICT 004

| County and City          | Number of Precincts | Number of Voters |
|--------------------------|---------------------|------------------|
| SMYTH COUNTY             | 4                   | 5,331            |
| WASHINGTON COUNTY        | 15                  | 26,653           |
| BRISTOL CITY             | 4                   | 10,829           |
| Totals for District: 004 | 23                  | 42,813           |

| County and City | Number of Precincts | Number of Voters |
|-----------------|---------------------|------------------|
| CARROLL COUNTY  | 5                   | 4,855            |
| GRAYSON COUNTY  | 15                  | 10,410           |
| SMYTH COUNTY    | 10                  | 13,116           |

| DISTRICT 003   |                                  |   |
|--|----------------------------------|---|
| <b>County and City</b><br>WYTHE COUNTY<br>GALAX CITY | Number of Precincts<br>7<br>3    | <b>Number of Voters</b><br>8,666<br>3,731 |
| Totals for District: 005                             | 40                               | 40,778                                    |
| DISTRICT 006   |                                  |   |
| County and City<br>BLAND COUNTY                      | Number of Precincts              | <b>Number of Voters</b><br>4,254          |
| GILES COUNTY<br>PULASKI COUNTY<br>TAZEWELL COUNTY    | 8<br>9<br>2                      | 9,507<br>15,590<br>6,001                  |
| WYTHE COUNTY<br>Totals for District: 006             | 4<br><b>30</b>                   | 8,085<br><b>43,437</b>                    |
| DISTRICT 007   |                                  |   |
| County and City<br>MONTGOMERY COUNTY                 | Number of Precincts              | Number of Voters<br>25,715                |
| PULASKI COUNTY<br>RADFORD CITY                       | 4 3                              | 4,601<br>6,828                            |
| Totals for District: 007                             | 20                               | 37,144                                    |
| DISTRICT 008   |                                  |   |
| County and City<br>ROANOKE COUNTY                    | <b>Number of Precincts</b><br>19 | Number of Voters<br>33,630                |
| SALEM CITY<br>Totals for District: 008               | 10<br><b>29</b>                  | 15,277<br><b>48,907</b>                   |
|  |                                  |   |
| DISTRICT 009   |                                  |   |
| County and City<br>FLOYD COUNTY                      | Number of Precincts              | Number of Voters<br>9,126                 |
| FRANKLIN COUNTY<br>PITTSYLVANIA COUNTY               | 23<br>9                          | 28,666<br>5,744                           |
| Totals for District: 009                             |                                  |   |

43,536

State Board of Elections Number of Precincts and Registered Voters by Counties and Cities within House Districts as of June 1, 2004

#### DISTRICT 010

**Number of Precincts County and City Number of Voters CARROLL COUNTY** 13 11.944 12 **HENRY COUNTY** 16,629 13 **PATRICK COUNTY** 10,863 2 MARTINSVILLE CITY 1,438 40 40,874 **Totals for District: 010** DISTRICT 011 **County and City Number of Precincts Number of Voters ROANOKE COUNTY** 4,645 2 **ROANOKE CITY** 21 33,285 37,930 23 **Totals for District: 011 DISTRICT 012 County and City** N **ALLEGHANY COUNTY BATH COUNTY CRAIG COUNTY** 

GILES COUNTY MONTGOMERY COUNTY COVINGTON CITY Totals for District: 012

| DIS        | TD | Г <b>Л</b> | 12 |  |
|------------|----|------------|----|--|
| <b>D12</b> | IN | ιU         | 13 |  |

County and City LOUDOUN COUNTY PRINCE WILLIAM COUNTY

Totals for District: 013

| Number of Precincts | Number of Voters |
|---------------------|------------------|
| 12                  | 10,439           |
| 7                   | 3,307            |
| 11                  | 3,566            |
| 1                   | 1,066            |
| 8                   | 17,704           |
| 5                   | 3,744            |
| 44                  | 39,826           |

| Number of Precincts | Number of Voters |
|---------------------|------------------|
| 6                   | 13,167           |
| 15                  | 50,003           |
| 21                  | 63,170           |

37

| County and City     | Number of Precincts | Number of Voters |
|---------------------|---------------------|------------------|
| HENRY COUNTY        | 6                   | 8,815            |
| PITTSYLVANIA COUNTY | 5                   | 5,173            |
| DANVILLE CITY       | 17                  | 27,913           |

| State Board of Elections<br>Number of Precincts and Registered Voters by Counties and Cities<br>within House Districts<br>as of June 1, 2004 |  |  |
|--|--|--|
| Totals for District: 014   | 28   | 41,901   |
| DISTRICT 015   |  |  |
| County and City<br>PAGE COUNTY<br>RAPPAHANNOCK COUNTY<br>ROCKINGHAM COUNTY<br>SHENANDOAH COUNTY<br>Totals for District: 015                  | Sumber of Precincts           5         6         2         15           28         28         28         28 | Number of Voters<br>13,864<br>5,073<br>2,261<br>22,220<br>43,418 |
| DISTRICT 016<br>County and City<br>HENRY COUNTY  | Number of Precincts  | Number of Voters   |
| PITTSYLVANIA COUNTY<br>MARTINSVILLE CITY<br>Totals for District: 016   | 7<br>24<br>4<br><b>35</b>  | 8,600<br>26,697<br>6,986<br><b>42,283</b>                        |
| DISTRICT 017<br>County and City  | Number of Precincts  | Number of Voters   |
| BOTETOURT COUNTY<br>ROANOKE COUNTY<br>ROANOKE CITY<br>Totals for District: 017   | 4<br>11<br>14<br><b>29</b>   | 4,301<br>22,261<br>21,816<br><b>48,378</b>                       |
| DISTRICT 018   |  |  |
| County and City  | Number of Precincts  | Number of Voters   |

FAUQUIER COUNTY FREDERICK COUNTY

# 8 5

# 18,397 8,096

| WARREN COUNTY Totals for District: 018   | 25   | 45,988   |
|--|--|--|
| <b>DISTRICT 019</b><br><b>County and City</b><br><b>BEDFORD COUNTY</b><br><b>BOTETOURT COUNTY</b>                                      | Number of Precincts<br>18<br>15  | <b>Number of Voters</b><br>26,658<br>16,303                              |
| Number of Precincts  | State Board of Elections<br>and Registered Voters by Countie<br>within House Districts<br>as of June 1, 2004 | es and Cities  |
| DISTRICT 019<br>County and City<br>BEDFORD CITY<br>Totals for District: 019  | Number of Precincts<br>2<br>35   | Number of Voters<br>3,588<br><b>46,549</b>                               |
| DISTRICT 020<br>County and City<br>AUGUSTA COUNTY<br>HIGHLAND COUNTY<br>ROCKINGHAM COUNTY<br>STAUNTON CITY<br>Totals for District: 020 | Number of Precincts<br>12<br>9<br>6<br>5<br>32   | Number of Voters<br>14,478<br>1,995<br>10,216<br>12,845<br><b>39,534</b> |
| DISTRICT 021<br>County and City<br>VIRGINIA BEACH CITY<br>Totals for District: 021   | Number of Precincts<br>14<br>14  | Number of Voters<br>40,461<br><b>40,461</b>                              |
| DISTRICT 022<br>County and City<br>BEDFORD COUNTY<br>CAMPBELL COUNTY<br>Totals for District: 022                                       | Number of Precincts<br>11<br>17<br>28  | Number of Voters<br>13,057<br>29,697<br><b>42,754</b>                    |

| Î | DISTRICT 023 |
|---|--------------|
|   | DISTRICT 023 |

County and City AMHERST COUNTY LYNCHBURG CITY Totals for District: 023

DISTRICT 024

**County and City** AMHERST COUNTY AUGUSTA COUNTY

| Num | ber of Pro | ecincts |
|-----|------------|---------|
|     | 3          |         |
| _   | 17         | _       |
|     | 20         |         |

**Number of Precincts** 

8

4

| Num | ber of | Voters |
|-----|--------|--------|
|     |        | 2,574  |
|     | _      | 37,251 |
|     |        | 39,825 |

**Number of Voters** 

14,614

4,655

State Board of Elections Number of Precincts and Registered Voters by Counties and Cities within House Districts as of June 1, 2004

DISTRICT 024

County and City ROCKBRIDGE COUNTY BUENA VISTA CITY LEXINGTON CITY

Totals for District: 024

#### DISTRICT 025

County and City ALBEMARLE COUNTY AUGUSTA COUNTY ROCKINGHAM COUNTY WAYNESBORO CITY

**Totals for District: 025** 

| DISTRICT 026 |
|--------------|
|--------------|

County and City ROCKINGHAM COUNTY HARRISONBURG CITY Totals for District: 026

| 17 |  |
|----|--|
| 2  |  |
| 1  |  |
| 32 |  |

**Number of Precincts** 

| Number of | Voters |
|-----------|--------|
|           | 12,107 |
|           | 3,387  |
|           | 3,308  |
|           | 38,071 |

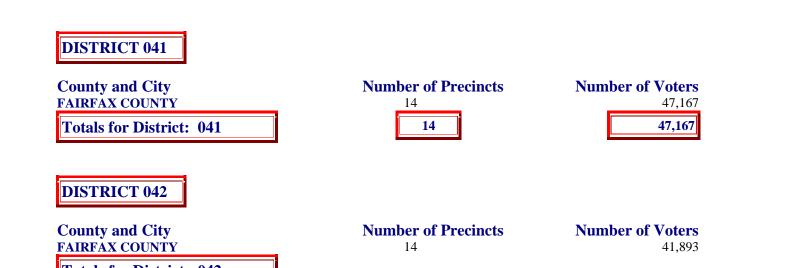
| Number of Precincts | Number of Voters |
|---------------------|------------------|
| 2                   | 5,199            |
| 9                   | 17,596           |
| 6                   | 8,841            |
|                     | 10,874           |
| 21                  | 42,510           |

| Number of Precincts | Number of Voters |
|---------------------|------------------|
| 13                  | 15,826           |
| <br>5               | 15,915           |
| 18                  | 31,741           |

| DISTRICT 027<br>County and City<br>CHESTERFIELD COUNTY<br>Totals for District: 027                                | Number of Precincts<br>16<br>16  | Number of Voters<br>45,209<br><b>45,209</b>                    |
|---|--|--|
| DISTRICT 028<br>County and City<br>STAFFORD COUNTY<br>FREDERICKSBURG CITY<br>Totals for District: 028             | Number of Precincts<br>14<br>5<br>19   | Number of Voters<br>35,311<br>11,158<br><b>46,469</b>          |
| DISTRICT 029<br>County and City   | Number of Precincts  | Number of Voters   |
| Number of Precincts   | State Board of Elections<br>s and Registered Voters by Countie<br>within House Districts<br>as of June 1, 2004 | es and Cities  |
| DISTRICT 029<br>County and City<br>FREDERICK COUNTY<br>WINCHESTER CITY<br>Totals for District: 029                | Number of Precincts<br>15<br>5<br>20   | Number of Voters<br>30,037<br>13,489<br><b>43,526</b>          |
| DISTRICT 030<br>County and City<br>CULPEPER COUNTY<br>MADISON COUNTY<br>ORANGE COUNTY<br>Totals for District: 030 | Number of Precincts 13 9 8 30  | Number of Voters<br>22,034<br>7,432<br>15,384<br><b>44,850</b> |
| DISTRICT 031<br>County and City<br>FAUQUIER COUNTY<br>PRINCE WILLIAM COUNTY<br>Totals for District: 031           | <b>Number of Precincts</b><br>5<br>13  | <b>Number of Voters</b><br>10,281<br>34,020                    |

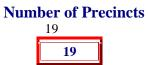
|  | 18   | 44,301  |
|--|--|---|
| DISTRICT 032<br>County and City<br>LOUDOUN COUNTY<br>Totals for District: 032                  | Number of Precincts 18 18 18   | Number of Voters<br>54,170<br>54,170          |
| DISTRICT 033<br>County and City<br>CLARKE COUNTY<br>LOUDOUN COUNTY<br>Totals for District: 033 | Number of Precincts<br>7<br>20<br>27   | Number of Voters<br>7,988<br>47,908<br>55,896 |
| DISTRICT 034<br>County and City<br>FAIRFAX COUNTY  | <b>Number of Precincts</b><br>18   | Number of Voters<br>50,436                    |
|  |  |   |
|  | State Board of Elections<br>and Registered Voters by Countie<br>within House Districts<br>as of June 1, 2004 | es and Cities                                 |
|  | and Registered Voters by Countie<br>within House Districts   | es and Cities<br>50,436                       |
| Number of Precincts  | and Registered Voters by Countie<br>within House Districts<br>as of June 1, 2004                             |   |

| FAIRFAX COUNTY<br>FAIRFAX CITY<br>Totals for District: 037                    | 12<br>6<br><b>18</b>                   | Number of Voters           28,846           14,054           42,900 |
|---|--|---|
| DISTRICT 038<br>County and City<br>FAIRFAX COUNTY<br>Totals for District: 038 | Number of Precincts<br>20<br><b>20</b> | Number of Voters<br>37,497<br><b>37,497</b>                         |
| DISTRICT 039<br>County and City<br>FAIRFAX COUNTY<br>Totals for District: 039 | Number of Precincts<br>20<br>20        | Number of Voters<br>41,478<br><b>41,478</b>                         |
| DISTRICT 040<br>County and City<br>FAIRFAX COUNTY<br>Totals for District: 040 | Number of Precincts<br>14<br>14        | Number of Voters           45,525           45,525                  |



|  | 14                                  | 41,893  |
|--|-------------------------------------|---|
| DISTRICT 043<br>County and City<br>FAIRFAX COUNTY  | Number of Precincts                 | Number of Voters<br>44,917  |
| Totals for District: 043 DISTRICT 044  | 16                                  | 44,917  |
| County and City<br>FAIRFAX COUNTY<br>Totals for District: 044                            | Number of Precincts<br>14<br>14     | Number of Voters           41,598           41,598  |
| DISTRICT 045<br>County and City<br>ARLINGTON COUNTY<br>FAIRFAX COUNTY<br>ALEXANDRIA CITY | Number of Precincts<br>3<br>6<br>13 | <b>Number of Voters</b><br>7,656<br>10,408<br>39,200  |
| Totals for District: 045         DISTRICT 046  | 22                                  | 57,264  |
| County and City<br>FAIRFAX COUNTY<br>ALEXANDRIA CITY<br>Totals for District: 046         | Number of Precincts 1 9 10          | Number of Voters         3,506         38,916           42,422         42, |







| DISTRICT 049County and City<br>AREAX COUNTYNumber of PrecinctsNumber of Voters<br>1,2,30,336District: 0491230,136DISTRICT 05012,510County and City<br>MANASSAS PARK CITYNumber of PrecinctsNumber of Voters<br>1,5,119DISTRICT 050136,230DISTRICT 051136,230DISTRICT 051136,230DISTRICT 051136,230DISTRICT 051136,230DISTRICT 051136,230DISTRICT 051136,230DISTRICT 051136,230DISTRICT 051136,230DISTRICT 051136,230DISTRICT 051136,335DISTRICT 051143,455DISTRICT 051143,455DISTRICT 051143,455DISTRICT 051143,455DISTRICT 051143,455DISTRICT 051143,455DISTRICT 051143,455DISTRICT 052143,455DISTRICT 052143,455DISTRICT 052144,411County and City<br>RINCE WILLIAM COUNTYNumber of PrecinctsNumber of Voters<br>44,411County and City<br>RINCE WILLIAM COUNTYNumber of PrecinctsNumber of Voters<br>44,411 | County and City<br>ARLINGTON COUNTY<br>Totals for District: 048                 | Number of Precincts 18 18 18 | Number of Voters           51,444           51,444 |
|---|---|------------------------------|--|
| County and City<br>PRINCE WILLIAM COUNTYNumber of PrecinctsNumber of VotersMANASSAS PARK CITY512,510MANASSAS PARK CITY15,119MANASSAS CITY518,651Totals for District: 0501136,280DISTRICT 0511543,455County and City<br>PRINCE WILLIAM COUNTY1543,455Totals for District: 0511543,455DISTRICT 052151543,455  | County and City<br>ARLINGTON COUNTY<br>FAIRFAX COUNTY<br>ALEXANDRIA CITY        | 7<br>3<br>2                  | 16,518<br>4,788<br>8,830                           |
| County and City<br>PRINCE WILLIAM COUNTYNumber of Precincts<br>15Number of Voters<br>43,455Totals for District: 0511543,455DISTRICT 052Vumber of PrecinctsNumber of VotersCounty and CityNumber of PrecinctsNumber of Voters  | County and City<br>PRINCE WILLIAM COUNTY<br>MANASSAS PARK CITY<br>MANASSAS CITY | 5<br>1<br>5                  | 12,510<br>5,119<br>18,651                          |
| County and City Number of Precincts Number of Voters  | County and City<br>PRINCE WILLIAM COUNTY  | 15                           | 43,455   |
|   | County and City   |                              |  |

State Board of Elections Number of Precincts and Registered Voters by Counties and Cities within House Districts

as of June 1, 2004

| Totals for District: 052 | 15 | 41,411 |
|--------------------------|----|--------|
|--------------------------|----|--------|

| County and City<br>FAIRFAX COUNTY<br>FALLS CHURCH CITY<br>Totals for District: 053                                 | Number of Precincts 18 5 23                             | Number of Voters<br>38,271<br>7,224<br><b>45,495</b>            |
|--|---|---|
| DISTRICT 054<br>County and City<br>CAROLINE COUNTY<br>SPOTSYLVANIA COUNTY<br>Totals for District: 054              | Number of Precincts<br>1<br>19<br><b>20</b>             | Number of Voters<br>1,336<br>47,182<br><b>48,518</b>            |
| DISTRICT 055<br>County and City<br>HANOVER COUNTY<br>Totals for District: 055                                      | Number of Precincts<br>26<br>26                         | Number of Voters<br>47,917<br><b>47,917</b>                     |
| DISTRICT 056<br>County and City<br>GOOCHLAND COUNTY<br>HENRICO COUNTY<br>LOUISA COUNTY<br>Totals for District: 056 | <b>Number of Precincts</b><br>8<br>7<br>14<br><b>29</b> | Number of Voters<br>12,392<br>20,547<br>16,281<br><b>49,220</b> |
| DISTRICT 057<br>County and City<br>ALBEMARLE COUNTY<br>CHARLOTTESVILLE CITY<br>Totals for District: 057            | Number of Precincts<br>8<br>8<br>16                     | Number of Voters<br>17,984<br>21,826<br><b>39,810</b>           |

State Board of Elections Number of Precincts and Registered Voters by Counties and Cities within House Districts

#### as of June 1, 2004

#### **DISTRICT 058**

| County and City          | Number of Precincts | Number of Voters |
|--------------------------|---------------------|------------------|
| ALBEMARLE COUNTY         | 15                  | 26,677           |
| FLUVANNA COUNTY          | 4                   | 10,078           |
| GREENE COUNTY            | 4                   | 9,372            |
| ORANGE COUNTY            | 2                   | 2,041            |
| Totals for District: 058 | 25                  | 48,168           |

#### DISTRICT 059

| County and City          | Number of Precincts | Number of Voters |
|--------------------------|---------------------|------------------|
| ALBEMARLE COUNTY         | 4                   | 5,701            |
| APPOMATTOX COUNTY        | 9                   | 9,003            |
| BUCKINGHAM COUNTY        | 9                   | 8,546            |
| CUMBERLAND COUNTY        | 5                   | 5,979            |
| FLUVANNA COUNTY          | 2                   | 3,979            |
| NELSON COUNTY            | 9                   | 9,409            |
| PRINCE EDWARD COUNTY     | 3                   | 1,779            |
| Totals for District: 059 | 41                  | 44,396           |

#### DISTRICT 060

| County and City          | Number of Precincts | Number of Voters |
|--------------------------|---------------------|------------------|
| CHARLOTTE COUNTY         | 10                  | 8,066            |
| HALIFAX COUNTY           | 21                  | 20,600           |
| NOTTOWAY COUNTY          | 2                   | 1,519            |
| PRINCE EDWARD COUNTY     | 9                   | 9,123            |
| Totals for District: 060 | 42                  | 39,308           |

| County and City          | <b>Number of Precincts</b> | Number of Voters |
|--------------------------|----------------------------|------------------|
| AMELIA COUNTY            | 5                          | 7,131            |
| BRUNSWICK COUNTY         | 4                          | 2,399            |
| LUNENBURG COUNTY         | 11                         | 5,684            |
| MECKLENBURG COUNTY       | 23                         | 18,628           |
| NOTTOWAY COUNTY          | 8                          | 6,827            |
| Totals for District: 061 | 51                         | 40,669           |

**County and City CHESTERFIELD COUNTY HENRICO COUNTY PRINCE GEORGE COUNTY HOPEWELL CITY** 

Totals for District: 062

#### **Number of Precincts Number of Voters** 3 7,999 4 5,703 10 17,647 9,294 5 22 40,643

#### **DISTRICT 063**

**County and City CHESTERFIELD COUNTY DINWIDDIE COUNTY PETERSBURG CITY** 

**Totals for District: 063** 

#### **DISTRICT 064**

| County and City          | <b>Number of Precincts</b> | Number of Voters |
|--------------------------|----------------------------|------------------|
| ISLE OF WIGHT COUNTY     | 11                         | 20,193           |
| JAMES CITY COUNTY        | 5                          | 14,912           |
| SOUTHAMPTON COUNTY       | 2                          | 1,673            |
| SURRY COUNTY             | 7                          | 4,737            |
| FRANKLIN CITY            | 1                          | 1,001            |
| WILLIAMSBURG CITY        | 2                          | 6,036            |
| Totals for District: 064 | 28                         | 48,552           |

**Number of Precincts** 

22

2

13

7

#### **DISTRICT 065**

**County and City CHESTERFIELD COUNTY POWHATAN COUNTY** 

**Totals for District: 065** 

#### **DISTRICT 066**

**County and City CHESTERFIELD COUNTY COLONIAL HEIGHTS CITY** 

#### **Number of Precincts** 13 10 23

| Numb | er of | Voters |
|------|-------|--------|
|      |       | 36,898 |
| _    |       | 14,526 |
|      |       | 51,424 |

**Number of Voters** 

6,524

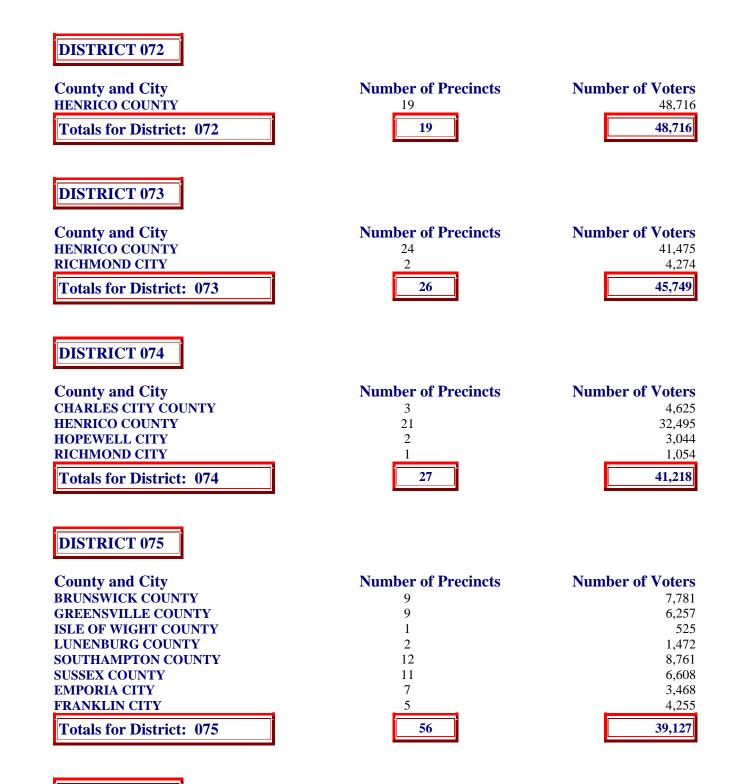
14,822

18,078

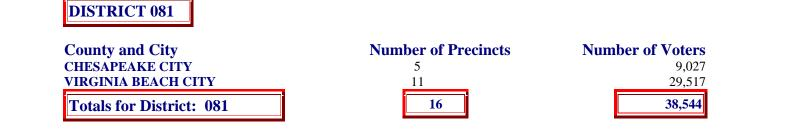
39,424

| Number of Precincts | <b>Number of Voters</b> |
|---------------------|-------------------------|
| 12                  | 38,924                  |
| 5                   | 11,190                  |

| Number of Precincts   | State Board of Elections<br>and Registered Voters by Counti<br>within House Districts<br>as of June 1, 2004 | es and Cities  |
|---|---|--|
| Totals for District: 066  | 17  | 50,114   |
| DISTRICT 067<br>County and City<br>FAIRFAX COUNTY<br>LOUDOUN COUNTY<br>Totals for District: 067                       | Number of Precincts<br>15<br>1<br>16  | Number of Voters<br>44,168<br>3,543<br>47,711                  |
| DISTRICT 068<br>County and City<br>CHESTERFIELD COUNTY<br>RICHMOND CITY<br>Totals for District: 068                   | Number of Precincts 11 12 23  | Number of Voters<br>26,331<br>20,703<br>47,034                 |
| DISTRICT 069<br>County and City<br>CHESTERFIELD COUNTY<br>RICHMOND CITY<br>Totals for District: 069                   | Number of Precincts<br>4<br>18<br>22  | Number of Voters<br>8,545<br>24,590<br><b>33,135</b>           |
| DISTRICT 070<br>County and City<br>CHESTERFIELD COUNTY<br>HENRICO COUNTY<br>RICHMOND CITY<br>Totals for District: 070 | Number of Precincts<br>1<br>7<br>15<br>23   | Number of Voters<br>3,577<br>14,137<br>15,486<br><b>33,200</b> |
| DISTRICT 071<br>County and City<br>HENRICO COUNTY<br>RICHMOND CITY<br>Totals for District: 071                        | Number of Precincts<br>3<br>24<br>27  | Number of Voters<br>2,563<br>30,123<br><b>32,686</b>           |



| State Board of Elections<br>Number of Precincts and Registered Voters by Counties and Cities |                     |                            |  |  |
|--|---------------------|----------------------------|--|--|
| within House Districts   |                     |                            |  |  |
|  | as of June 1, 2004  |                            |  |  |
| Totals for District: 076   | 26                  | 51,228                     |  |  |
| DISTRICT 077   |                     |                            |  |  |
| County and City<br>CHESAPEAKE CITY   | Number of Precincts | Number of Voters<br>31,683 |  |  |
| SUFFOLK CITY   | 5                   | 9,292                      |  |  |
| Totals for District: 077   | 21                  | 40,975                     |  |  |
| DISTRICT 078   |                     |                            |  |  |
| County and City<br>CHESAPEAKE CITY   | Number of Precincts | Number of Voters           |  |  |
| Totals for District: 078   | 13<br>13            | 45,294<br><b>45,294</b>    |  |  |
| DISTRICT 079   |                     |                            |  |  |
| County and City  | Number of Precincts | Number of Voters           |  |  |
| CHESAPEAKE CITY<br>NORFOLK CITY  | $\frac{1}{4}$       | 3,603<br>3,999             |  |  |
| PORTSMOUTH CITY<br>SUFFOLK CITY  | 13<br>2             | 28,038<br>5,504            |  |  |
| Totals for District: 079   | 20                  | 41,144                     |  |  |
| DISTRICT 080   |                     |                            |  |  |
| County and City  | Number of Precincts | Number of Voters           |  |  |
| CHESAPEAKE CITY<br>NORFOLK CITY  | 1<br>5              | 1,155<br>8,361             |  |  |
| PORTSMOUTH CITY  | 17                  | 29,069                     |  |  |
| Totals for District: 080   | 23                  | 38,585                     |  |  |
|  |                     |                            |  |  |

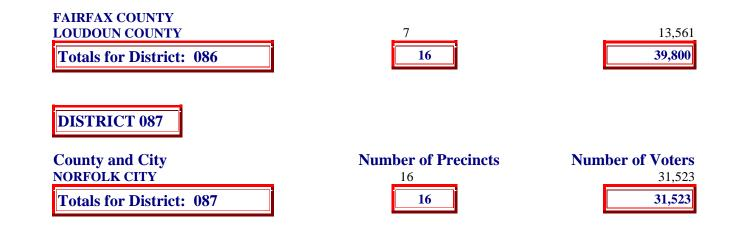


| DISTRICT 082         County and City       Number of Precincts       Number of Vote         15       49,8         Totals for District: 082       15         DISTRICT 083       Number of Precincts       Number of Vote         VIRGINIA BEACH CITY       14       40,9         Totals for District: 083       14       40,9         DISTRICT 084       14       40,9         DISTRICT 084       14       41,3         DISTRICT 084       14       41,3         DISTRICT 085       14       41,3         DISTRICT 085       14       41,3         DISTRICT 085       14       41,3 | State Board of Elections<br>Number of Precincts and Registered Voters by Counties and Cities<br>within House Districts<br>as of June 1, 2004 |                     |  |
|--|--|---------------------|--|
| County and City     Number of Precincts     Number of Vote       /IRGINIA BEACH CITY     14     40,9       Totals for District: 083     14     40,9       DISTRICT 084     14     40,9       County and City     Number of Precincts     Number of Vote       /IRGINIA BEACH CITY     14     41,3       DISTRICT 085     14     41,3   | County and City<br>/IRGINIA BEACH CITY   | Number of Precincts | Number of Voters<br>49,808<br><b>49,808</b>        |
| County and City     Number of Precincts     Number of Vote       VIRGINIA BEACH CITY     14     41,3       Totals for District:     084     14     41,3       DISTRICT 085     14     41,3       County and City     Number of Precincts     Number of Vote       VIRGINIA BEACH CITY     16     45,2  | County and City<br>VIRGINIA BEACH CITY   | 14                  | Number of Voters           40,931           40,931 |
| VIRGINIA BEACH CITY 16 45,2  | County and City<br>VIRGINIA BEACH CITY   | 14                  | Number of Voters           41,394           41,394 |
| Totals for District: 085   16  | County and City  |                     | Number of Voters<br>45,259<br><b>45,259</b>        |
| DISTRICT 086   | DISTRICT 086   |                     |  |

**County and City** 

**Number of Precincts** 

**Number of Voters** 



| State Board of Elections   |  |
|--|--|
| Number of Precincts and Registered Voters by Counties and Cities |  |
| within House Districts   |  |
| as of June 1, 2004   |  |

| County and City<br>FAUQUIER COUNTY<br>SPOTSYLVANIA COUNTY<br>STAFFORD COUNTY<br>Totals for District: 088              | Sumber of Precincts           5           4           11           20 | Number of Voter<br>8,32<br>9,84<br>27,05<br>45,224            |
|---|---|---|
| DISTRICT 089<br>County and City<br>NORFOLK CITY<br>Totals for District: 089   | Number of Precincts<br>23<br>23                                       | Number of Voters<br>36,203<br><b>36,205</b>                   |
| DISTRICT 090<br>County and City<br>CHESAPEAKE CITY<br>NORFOLK CITY<br>VIRGINIA BEACH CITY<br>Totals for District: 090 | Number of Precincts<br>4<br>13<br>1<br>18                             | Number of Voters<br>7,492<br>21,366<br>4,669<br><b>33,528</b> |

| County and City<br>YORK COUNTY<br>HAMPTON CITY<br>POQUOSON CITY<br>Totals for District: 091      | Number of Precincts<br>3<br>8<br>3<br>14   | Number of Voters<br>10,080<br>22,117<br>8,175<br><b>40,372</b> |  |  |  |
|--|--|--|--|--|--|
| DISTRICT 092<br>County and City<br>HAMPTON CITY<br>Totals for District: 092                      | Number of Precincts  | Number of Voters<br>36,777<br><b>36,777</b>                    |  |  |  |
| DISTRICT 093<br>County and City<br>JAMES CITY COUNTY   | <b>Number of Precincts</b><br>2  | Number of Voters<br>5,433                                      |  |  |  |
| Number of Precinct   | State Board of Elections<br>Number of Precincts and Registered Voters by Counties and Cities<br>within House Districts<br>as of June 1, 2004 |  |  |  |  |
| DISTRICT 093<br>County and City<br>NEWPORT NEWS CITY<br>Totals for District: 093                 | Number of Precincts 11 13  | Number of Voters<br>32,461<br><b>37,894</b>                    |  |  |  |
| DISTRICT 094<br>County and City<br>NEWPORT NEWS CITY<br>Totals for District: 094                 | Number of Precincts<br>19<br>19  | Number of Voters<br>41,643<br><b>41,643</b>                    |  |  |  |
| DISTRICT 095<br>County and City<br>HAMPTON CITY<br>NEWPORT NEWS CITY<br>Totals for District: 095 | Number of Precincts<br>6<br>15<br>21   | Number of Voters<br>17,953<br>21,415<br><b>39,368</b>          |  |  |  |

| DISTRICT 096                    |                            |                  |
|---------------------------------|----------------------------|------------------|
| County and City                 | <b>Number of Precincts</b> | Number of Voters |
| JAMES CITY COUNTY               | 4                          | 18,147           |
| YORK COUNTY                     | 10                         | 28,422           |
| NEWPORT NEWS CITY               | _ 1                        | 3,568            |
| Totals for District: 096        | 15                         | 50,137           |
| DISTRICT 097<br>County and City | Number of Precincts        | Number of Voters |
| CAROLINE COUNTY                 | 5                          | 9,274            |
| HANOVER COUNTY                  | 7                          | 11,778           |
| HENRICO COUNTY                  | 3                          | 4,807            |
| KING & QUEEN COUNTY             | 2                          | 1,816            |
| KING WILLIAM COUNTY             | 5                          | 6,959            |
| NEW KENT COUNTY                 | 9                          | 9,746            |
| SPOTSYLVANIA COUNTY             | _2                         | 3,849            |
| Totals for District: 097        | 33                         | 48,229           |

# DISTRICT 098

| County and City          | <b>Number of Precincts</b> | Number of Voters |
|--------------------------|----------------------------|------------------|
| ESSEX COUNTY             | 4                          | 6,060            |
| GLOUCESTER COUNTY        | 11                         | 20,763           |
| KING & QUEEN COUNTY      | 3                          | 2,550            |
| KING WILLIAM COUNTY      | 1                          | 1,715            |
| MATHEWS COUNTY           | 3                          | 6,635            |
| MIDDLESEX COUNTY         | 7                          | 6,801            |
| Totals for District: 098 | 29                         | 44,524           |

| County and City          | Number of Precincts | Number of Voters |
|--------------------------|---------------------|------------------|
| CAROLINE COUNTY          | 2                   | 3,419            |
| KING GEORGE COUNTY       | 5                   | 9,709            |
| LANCASTER COUNTY         | 6                   | 8,012            |
| NORTHUMBERLAND COUNTY    | 6                   | 8,282            |
| RICHMOND COUNTY          | 7                   | 4,607            |
| WESTMORELAND COUNTY      | 6                   | 9,775            |
| Totals for District: 099 |                     |                  |

43,804

# DISTRICT 100

| County and City          | Number of Precincts | Number of Voters |
|--------------------------|---------------------|------------------|
| ACCOMACK COUNTY          | 21                  | 19,998           |
| NORTHAMPTON COUNTY       | 6                   | 8,386            |
| NORFOLK CITY             | 1                   | 2,612            |
| Totals for District: 100 | 28                  | 30,996           |

32